

Automatic blow out device ADB 1000

Technical Documentation



Manufacturer: SECURITON GmbH Von-Drais-Straße 33 77855 Achern, Deutschland www.securiton.de

The product (hardware, software and technical documentation) is subject to the copyright of the manufacturer. Any prohibited modification, misuse, copying or prohibited sale of this product represents a violation of the copyright and will be legally prose-

Copyright by SECURITON GmbH

Validity



NOTICE

This document is valid only for the product described in this chapter and may be changed or withdrawn without prior notice. The validity of the statements made in this document applies until the statements are revised by a new edition of the document (TD 004 053 with new index). The user of this document is responsible for staying up to date with its current status through the editor/publisher. We accept no responsibility for claims against any incorrect statements in this document that were unknown to the publisher at the time of publication. Handwritten changes and additions are invalid.

Foreign language documents as listed in this document are always released or changed at the same time as the German edition. If there are inconsistencies between the foreign language document and the German document, the German text is binding.

Some words in this document are highlighted in blue. These terms and designations are the same in all languages and are not translated. Users are encouraged to contact the editor/publisher if there are statements which are unintelligible, misleading, incorrect or which contain errors.

This document is intended for trained specialists for mounting, installation, commissioning and maintenance of the product.



NOTICE

The following document is applicable to the automatic blow out device ADB 1000 with the following production version and firmware version:

Production version Firmware version from 010218 from V060400

The validity of older production versions and firmware versions is guaranteed, with the exception of the new functionalities described in this edition. Additional information about the new functionalities can be found in the document history.

Document history

Document history

First edition Date 01.02.2018

Index "a" Date 01.09.2018

Most important changes compared with previous issue:

Section / Fig.		New (n) / changed (c) / deleted (d)	What / Reason
Page 3	n	Firmware version	Edition
All	С	Documentation page format adjusted	New document format
8.2	d	Function "Kontakt WE"	Correction
13	С	Montage Guidelines	Correction sequence
14	С	Article numbers	Correction

Content

1	General	7
1.1.1	Notice and warning symbols	7
1.1.2	Safety information	8
1.1.4	Disposal	g
1.1	Product identification	g
1.2	Guarantee	g
1.3	Product changes	g
2	Application area	10
3	Construction	11
4	Function	12
5	Functional description	13
6	Mounting / Commissioning	15
6.1	Drilling plan for housing	16
6.2	Description of connections	16
7	Mounting guidelines	17
8	Compressed air supply	18
9	Fault transmission to CIE	19
10	Configuration automatic blow out device	20
10.1	"External input" function	20
11	Maintenance / Service	21
12	Technical data	22
13	Technical Data Compressor / Pressurised Air	22
14	Article numbers	23
15	List of figures	25

1 General

Provided the product is deployed by trained and qualified personnel in accordance with this document, and provided the safety symbols all notices are observed, there is no danger to persons or property under normal conditions and when used properly. The product fulfils the requirements ensuring personal safety and environmental protection during operation. National and state-specific laws, regulations and directives must be observed and adhered to in all cases.

Observe these danger notices. They help prevent accidents and damage.

1.1.1 Notice and warning symbols

The following notice and warning symbols are used to draw attention to hazards and special properties.



DANGER

The product may represent an immediate danger with a high level of risk to persons if the notice is not duly observed. If the danger is not avoided, death or serious injury may result.



WARNING

The product may represent a possibly imminent danger with a medium level of risk to persons if the notice is not duly observed. If the danger is not avoided, death or serious injury may result.



CAUTION

The product may represent a possibly imminent danger with a low level of risk to persons if the notice is not duly observed. If the danger is not avoided, a minor injury may result.



NOTICE

If this notice is not observed, the product may malfunction, may cause property damage, or may be harmful to the environment.

General

1.1.2 Safety information



ELECTRICAL SHOCK



The product is operated with electrical current. In the event of incorrect mounting, installation, commissioning or maintenance, an electrical shock may be life-threatening or there is the danger of serious injury. It is imperative that the safety information is observed.



READ THE USER INSTRUCTIONS



To ensure safe and proper use, it is absolutely necessary to read the instructions and other documentation accompanying the product before use and to keep such documentation at hand for later reference. It is imperative that the danger information in particular is observed.



ELECTROSTATIC DISCHARGE



The product includes electronic components that are sensitive to electrostatic discharge (ESD). Contact with persons or objects can cause an electrostatic discharge that damages or destroys the product. ESD bands for preventing electrostatic discharge are used for grounding persons and for equipotential bonding.



1.1.4 Disposal



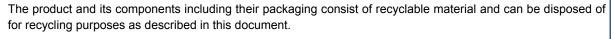
Electrical and electronic devices and batteries



It is not permitted to dispose of electrical and electronic devices or batteries in the domestic rubbish. As the end user you are legally obliged to return them. Used electrical and electronic devices as well as batteries can be returned to the seller or taken to a designated recycling centre (e.g. a community collection point or dealer) at no cost.



RECYCLING



1.1 Product identification



NOTICE

The rating plates, type designations and/or identifications on devices and printed circuit boards must not be removed, written over or defaced in any way.

1.2 Guarantee



NOTICE

The product may be operated only with the hardware, software and commissioning media designated and delivered by the manufacturer. Any unauthorised intervention in the hardware and/or software or the use of non-system products is prohibited and may result in malfunctions and/or damage to the product. If this is not observed, all guarantee and warranty rights with respect to the manufacturer of the product will become null and void. Further, non-observance of the user instructions as well as improper maintenance and repair work void the guarantee and product liability.

1.3 Product changes



NOTICE

It is always recommended to use the latest version of the product software. A change to hardware or software of a product made by the manufacturer, is not a right to an update for existing products.

Application area

2 Application area

The automatic blow out device ADB 1000 is used as an accessory part for the aspirating smoke detector SecuriRAS® in areas with high levels of dust and dirt. With the blow out device, the aspirating smoke detector's sampling pipe is automatically blown through and cleaned to prevent fault messages due to contaminated suction openings and false alarms. This way, the lifespan of the smoke sensor in the aspirating smoke sensor is increased considerably.

When using the automatic blow out device ADB 1000, a combination with the accessory components extra large filter box and dust retaining box (cyclone principle) is *generally* recommended.



3 Construction

The automatic blow out device ADB 1000 is integrated directly into the sampling pipe of the aspirating smoke detector. For connection to the sampling pipe, corresponding screw connections with a diameter d=25mm are present on the automatic blow out device ADB 1000. A compressed air supply with a *constant pressure of at least 4 bar* should be provided on site which can be adapted without problem to the blow out device. If the compressed air fails, this is relayed to the higher-level control and indicating equipment as a fault message by the automatic blow out device ADB 1000. The timeframe for troubleshooting can, however, be freely programmed using the DIL switch (see chapter 10). In case of appropriate programming, no fault message is triggered at the automatic blow out device ADB 1000 even in the event of the compressed air being switched off at weekends or on holidays. Proper operation is thus ensured upon restarting the compressed air system.



Function

4 Function

The air polluted with dust and dirt particles is inevitably aspirated by the aspirating smoke detector. As a result, the dust particles settle in the sampling pipe and at the suction openings and consequently contaminate them. The airflow monitoring of the aspirating smoke detector <u>must</u> detect any such blockage of the suction openings conforming to standards and report it as a fault message to the higher-level control and indicating equipment.

In order to prevent a fault message for the aspirating smoke detector caused by contamination, the automatic blow out device ADB 1000 is used in these fields of application. Blowing out the sampling pipe may optionally be carried out automatically at various intervals (programming by "DIL switch") or manually at any point in time.

Advantages of the automatic blow out device ADB 1000:

- Prevention of fault messages caused by contaminated suction openings.
- Lengthening of lifespan of smoke detectors / smoke sensors
- · Prevention or substantial reduction of false alarms
- fault message in the case of compressed air failure (detection period can be freely programmed)
- · applicable for all aspirating smoke detectors
- Subsequent installation possible at any time
- low installation costs
- · Maintenance friendly



5 Functional description

There are various options for starting the blow out process of the ADB 1000.

- Press "Start" on the mainboard BMB 1000.
- Start by closing the "distance" contact on the mainboard BMB 1000 for approx. 2 seconds.
- Automatic running of the blow out procedure at different time intervals set by DIL switches.

When the supply voltage is applied, the "fault" relay energises into hibernation mode. A fault is signalled by a yellow LED and the "fault" relay de-energises. The fault relay is to be connected to the higher-level control and indicating equipment.

· Start of the blow out process

(Requirement: Limit switches 2 and 3 have responded)

- · Connection between aspirating smoke detector and sampling pipe is interrupted
 - (Relay "ASD-ZU" is energising)
- Compressed air connection between aspirating smoke detector and sampling pipe is established
 - Relay "ASD-AUF" energises (approx. 2 seconds later)
 - Limit switch 1 responds
 - Relay "ZL-ZU" energises (approx. 2 seconds later)
 - Relay "ZL-AUF" energises (approx. 2 seconds later).
 - Limit switch 2 switches off
- Blow out process is carried out

Relay "ZL-AUF" remains energised for 10 seconds

- Compressed air connection between aspirating smoke detector and sampling pipe is interrupted
 - Relay "ZL-AUF" de-energises after 10 seconds
 - Relay "ZL-ZU" de-energises (approx. 2 seconds later)
 - Limit switch 2 responds
- Connection between aspirating smoke detector and sampling pipe is re-established
 - Relay "ASD-ZU" de-energises (approx. 10 seconds later)
 - Relay "ASD-AUF" de-energises (approx. 2 seconds later)
 - Limit switch 1 switches off
- End of the blow out process

The corresponding state of the relay is displayed using a green LED (LED lights up if the relay is energised). If this process does not end properly after approx. 150 seconds, the "fault" relay de-energises and consequently signals a fault message to the higher-level control and indicating equipment.

If the aspirating smoke detectors SecuriRAS® are used, the airflow monitoring delay time must be adjusted to the ambient conditions. To ensure permanent function of the aspirating smoke detector, the following settings are recommended:

• Sensitivity of airflow monitoring: +20% (break) / -50% (contamination)

Airflow monitoring delay time: 10 minutes (at least)

For setting of this airflow delay, the technical documentations of the respective aspirating smoke detector type SecuriRAS® are to be observed.



Functional description

Function of the DIL switches and course of the blow out procedure:

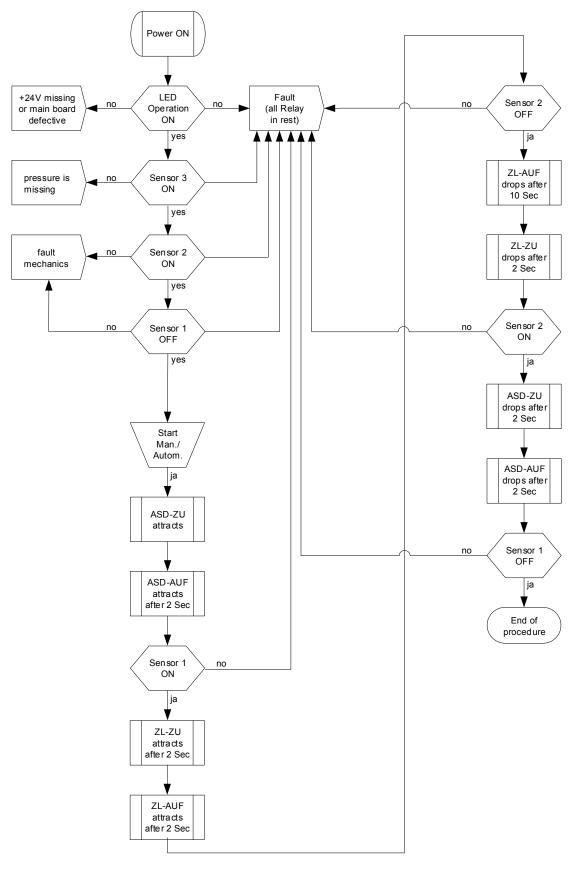


Fig. 1 Functional sequence ADB 1000

6 Mounting / Commissioning



CAUTION

Work on the automatic blow out device ADB 1000 may only be carried out in a depressurised state!

The automatic blow out device ADB 1000 is assembled directly beside the aspirating smoke detector.

Generally, use in combination with the extra large filter box and the dust retaining box (cyclone principle) is recommended. Installation should also be carried out in accordance with the mounting guidelines (see chapter 7).

An external power supply (15-30 VDC) is required for operating the automatic blow out device in accordance with the European product standard EN 54 - part 4. An emergency power supply is ensured in the event of a power failure.



NOTICE

The supply voltage must not be tapped directly from the aspirating smoke detector. A separate line for the power supply must be laid!

The sampling pipe of the aspirating smoke detector should be connected to the automatic blow out device ADB 1000 in accordance with the mounting guidelines (chapter 7) and attached to the intended adhesive properly. The splice should be treated in advance with the special cleaning agent.

The fault relay of ADB 1000 should be connected to the higher-level control and indicating equipment so that a fault transmission from this accessory component is also guaranteed. The compressed air provided by the building site is plugged into the automatic blow out device using the standard compressed air supply (see chapter 8).

The programming of the blow out cycles should be made using the "DIL switches" located on the mainboard BMB 1000. The duration of the blow out procedure is approx. 10 seconds.

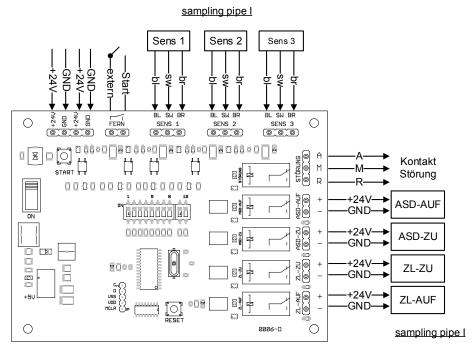
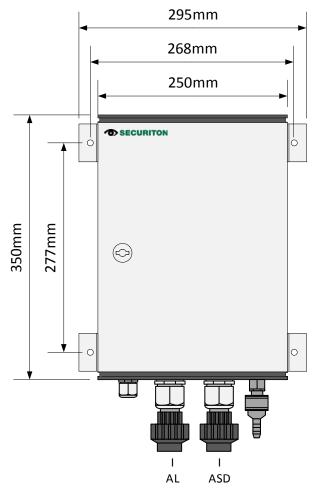


Fig. 2 Mainboard BMB 1000

Mounting / Commissioning

6.1 Drilling plan for housing



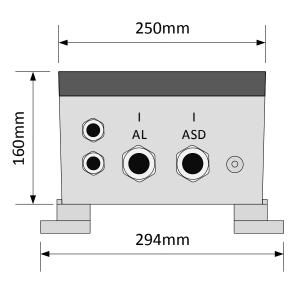


Fig. 4 Drilling plan ADB 1000

Fig. 3 Drilling plan ADB 1000

6.2 Description of connections

I ASD: Connection of the sampling pipe between the aspirating smoke detector and the automatic blow out device ADB 1000 I AL: Connection of the sampling pipe between the automatic blow out device and the monitoring area

7 Mounting guidelines

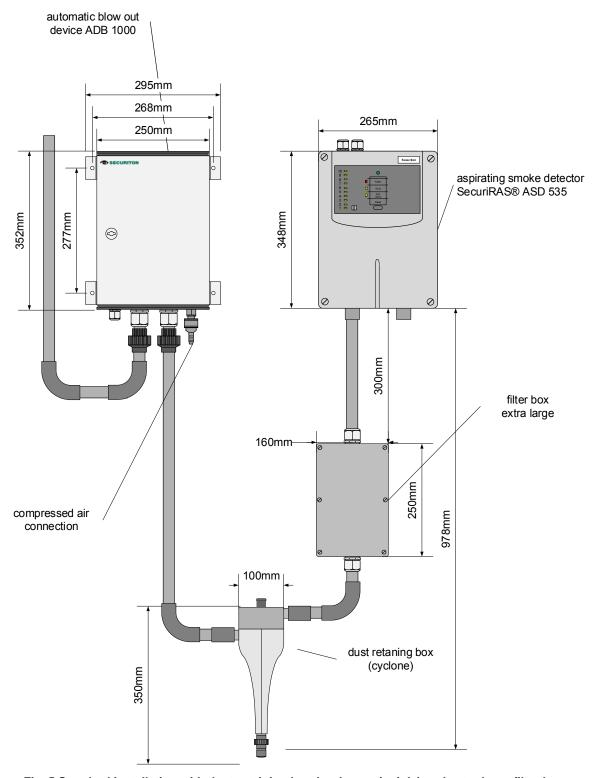


Fig. 5 Standard installation with dust retaining box (cyclone principle) and extra large filter box



NOTICE

The minimum distance of the sampling pipe between the automatic blow out device ADB 1000 and the aspirating smoke detector SecuriRAS $^{\text{®}}$ ASD 53x is 2.50 m.

8 Compressed air supply



Fig. 6 Coupling socket NG 8 (for 7-8 mm pipe)




Fig. 7 Coupling plug NG 8 (G 1/4)

9 Fault transmission to CIE

So that the automatic blow out device meets the normative requirements, a failure or fault must be transmitted to the higher-level control and indicating equipment. Suitable loop modules should be used for this connection (e.g. SecuriFire / INTE-GRAL).

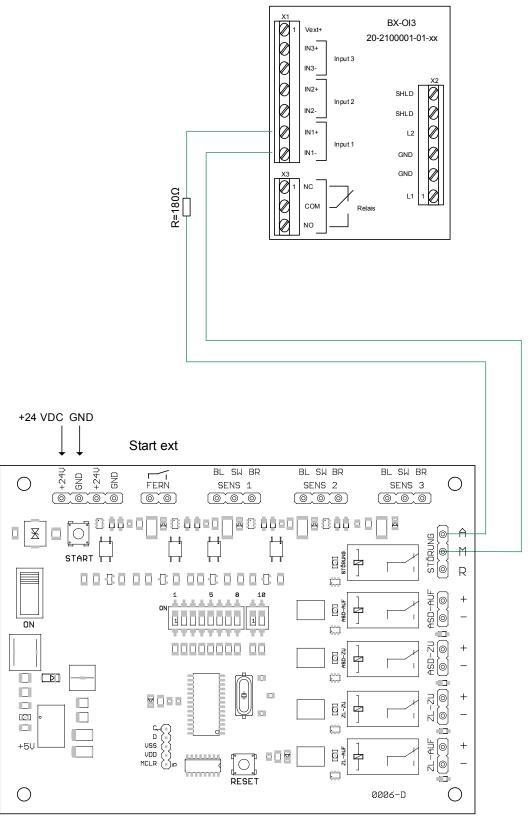


Fig. 8 Activation of fault output with loop module BX-OI3

10 Configuration automatic blow out device

Blow out device cycle

JP 1	JP 2	hours
OFF	OFF	1
ON	OFF	4
OFF	ON	8
ON	ON	24

Automatic blow out procedure

<u>JP 5</u>	Blow out procedure
OFF	Automatic
ON	only manual / external inpu

Fault process

<u>JP 7</u>	latching
ON	on
OFF	off

Troubleshooting in the case of air pressure failure

JP 3	JP 4	days
OFF	OFF	30 sec.
ON	OFF	1 day
OFF	ON	4 days
ON	ON	14 days

Hardware fault reset

JP 6	latching
ON	on
OFF	off

Compressed air fault reset

JP 8	latching
ON	on
OFF	off

The DIL switches JP9 and JP10 are not occupied.

10.1 "External input" function

For activation of the "external input", DIL switch JP5 has to be set to ON. In this case, the automatic blow out device function is deactivated. As soon as an impulse (voltage) is received at the external input, the blow out device process at the sampling pipe is carried out. For example, impulse control may be realized via control and indicating equipment.



NOTICE

For the hardware and process fault, a delay time of 10 minutes has been consigned.

If the delay time of the compressed air monitoring has been set to 30 seconds, this time is then used for any subsequent process fault that occurs.



11 Maintenance / Service



NOTICE

Maintenance and service work on fire alarm systems are subject in part to country-specific laws and directives.

Maintenance and service work may be performed only by persons trained and authorised by the manufacturer of the aspirating smoke detector.

The technical documentation of the respective aspirating smoke detector must always be considered.



CAUTION

Work on the automatic blow out device ADB 1000 may only be carried out in a depressurised state!

Maintenance work should <u>in principle</u> only be carried out when the fire control systems of the aspirating smoke detector have been stopped. According to the valid regulations, the equipment should be maintained at regular intervals (quarterly), i.e. all elements influencing the function should be tested for flawless quality, cleaned and/or replaced.

12 Technical data

Features			
Supply voltage range	ge	15 to 30	VDC
Maximum current of	consumption, measured in	typical	
		24 VDC	
ADB 1000	Rest	approx. 50	mA
	Fault I	approx. 55	mA
	Blow out device cycle	approx. 900	mA
Fuse		2T	Α
Housing protection type		54	IP
Environmental conditions			
Expanded environmental conditions:			
Temperature range		0 to +50	°C
Maximum load bearing capacity of relay contact		50	VDC
		1	Α
		30	W
Compressed-air co	nnection		
"On-site" cor	npressed air area	Min. 4	Bar
Compressed air connections Coupling plug NG (G ½); coupling socket NG (for hose 7-			
Dimensions (H x W x D) 465 x 230 x 190		465 x 230 x 190	mm
Weight		8.4	kg

13 Technical Data Compressor / Pressurized Air

Features	·	
Supply voltage	230	VAC
Power consumption	1850	W
Compressed air capacity		
Suction capacity"	min. 290	l/minr
Filling capacity	min. 165	l/minr
Max. pressure	max. 10	Bar
Boiler volumes	20	1
Weight	approx. 24	kg



NOTICE

- ① Current consumption at maximum admissible voltage drop in the electrical installation (decisive value for calculation of the cable cross-section)
- ② May lead to immediate activation of the protective circuit of power supplies with overload protection (mainly at devices without emergency power supply and an output current of < 1.5 A).</p>
- ③ After consultation of the manufacturer, lower or higher temperature ranges are also possible. Use in the condensation range is subject to consultation with the manufacturer.
- ④ Compliance with the Directive 2014/68/EU in relation to the provision of the pressure devices on the market: These Directives only start to apply for a pipe diameter with DN32. The pressure conveying pipes/sampling pipes to this automatic blow out device fixture are at a diameter of DN20, however. For this reason, this EU Directive does not need to be taken into consideration for this particular application case. However, in the event of a fault in the pressurised air, the relieve of pressure is ensured via the housing.



CAUTION

The compressed air should be provided free from oil and humidity.



14 Article numbers

Abbreviated designation Art. no. SECURITON Aspirating smoke detector SecuriRAS® ASD 535-1 ASD 535-1 5000623-0101 Aspirating smoke detector SecuriRAS® ASD 535-2 ASD 535-2 5000623-0102 Aspirating smoke detector SecuriRAS® ASD 535-3 ASD 535-3 5000623-0103 Aspirating smoke detector SecuriRAS® ASD 535-4 ASD 535-4 5000623-0104 Smoke sensor SSD 535-1 SSD 535-1 5000613-0101 Smoke sensor SSD 535-1-CP SSD 535-1-CP 5000613-2021 Smoke sensor SSD 535-2-CP SSD 535-2-CP 5000613-2202 Smoke sensor SSD 535-3 SSD 535-3-CP 5000613-2202 Smoke sensor SSD 535-3-CP SSD 535-3-CP 5000613-2203 Aspirating smoke detector SecuriRAS ASD 532 ASD 532 11-2000003-01-xx Smoke sensor SSD 535-3-CP SSD 535-3-CP 5000613-2203 Aspirating smoke detector SecuriRAS ASD 532 ASD 532 11-2000003-01-xx Smoke sensor SSD 532-2 SSD 532-1 11-2000004-01-xx Smoke sensor SSD 535-2 SSD 532-2 11-2000004-02-xx Smoke sensor SSD 535-2 SSD 532-3 11-2000004-02-xx Smoke			
Aspirating smoke detector SecuriRAS® ASD 535-2 ASD 535-2 5000623-0102 Aspirating smoke detector SecuriRAS® ASD 535-3 ASD 535-3 5000623-0103 Aspirating smoke detector SecuriRAS® ASD 535-4 ASD 535-4 5000623-0104 Smoke sensor SSD 535-1 SSD 535-1 5000613-0101 Smoke sensor SSD 535-1-CP SSD 535-1-CP 5000613-2201 Smoke sensor SSD 535-2 SSD 535-2 5000613-2202 Smoke sensor SSD 535-2-CP SSD 535-2-CP 5000613-2202 Smoke sensor SSD 535-3 SSD 535-3 5000613-2203 Smoke sensor SSD 535-3-CP SSD 535-3-CP 5000613-2203 Aspirating smoke detector SecuriRAS ASD 532 ASD 532 11-2000003-01-xx Smoke sensor SSD 532-1 SSD 532-1 11-2000004-01-xx Smoke sensor SSD 532-2 SSD 532-2 11-2000004-02-xx Smoke sensor SSD 535-2 SSD 532-3 11-2000004-02-xx Smoke sensor SSD 535-2 SSD 532-3 11-2000004-02-xx Smoke sensor SSD 535-2 SSD 532-2 11-2000004-02-xx Smoke sensor SSD 535-2 SSD 532-3 11-2000004-02-xx Smoke sensor SSD 535-2	Abbreviated designation		Art. no. SECURITON
Aspirating smoke detector SecuriRAS® ASD 535-3 ASD 535-3 5000623-0103 Aspirating smoke detector SecuriRAS® ASD 535-4 ASD 535-4 5000623-0104 Smoke sensor SSD 535-1 SSD 535-1 5000613-0101 Smoke sensor SSD 535-1-CP SSD 535-1-CP 5000613-2201 Smoke sensor SSD 535-2 SSD 535-2 5000613-0102 Smoke sensor SSD 535-2-CP SSD 535-2-CP 5000613-2202 Smoke sensor SSD 535-3 SSD 535-3-CP 5000613-2203 Smoke sensor SSD 535-3-CP SSD 535-3-CP 5000613-2203 Aspirating smoke detector SecuriRAS ASD 532 ASD 532 11-2000003-01-xx Smoke sensor SSD 532-1 SSD 532-1 11-2000004-01-xx Smoke sensor SSD 532-2 SSD 532-2 11-2000004-02-xx Smoke sensor SSD 535-2 SSD 532-3 11-2000004-03-xx Automatic blow out device ADB 1000 ADB 1000 50-0500520-01-xx Automatic blow out device ADB 2000 ADB 2000 50-0500184-01-xx Filter box extra-large FBX 25 50-0500184-01-xx Spare filter mat block (extra-large), fine stage Filter mat extra-large 50-0500198-01-xx	Aspirating smoke detector SecuriRAS® ASD 535-1	ASD 535-1	5000623-0101
Aspirating smoke detector SecuriRAS® ASD 535-4 ASD 535-4 5000623-0104 Smoke sensor SSD 535-1 SSD 535-1 5000613-0101 Smoke sensor SSD 535-1-CP SSD 535-1-CP 5000613-2201 Smoke sensor SSD 535-2 SSD 535-2 5000613-0102 Smoke sensor SSD 535-2-CP SSD 535-2-CP 5000613-2202 Smoke sensor SSD 535-3 SSD 535-3-CP 5000613-2203 Smoke sensor SSD 535-3-CP SSD 535-3-CP 5000613-2203 Aspirating smoke detector SecuriRAS ASD 532 ASD 532 11-2000003-01-xx Smoke sensor SSD 532-1 SSD 532-1 11-2000004-01-xx Smoke sensor SSD 532-2 SSD 532-2 11-2000004-02-xx Smoke sensor SSD 535-2 SSD 532-3 11-2000004-03-xx Automatic blow out device ADB 1000 ADB 1000 50-0500520-01-xx Automatic blow out device ADB 2000 ADB 2000 50-0500523-01-xx Filter box extra-large FBX 25 50-0500184-01-xx Spare filter mat block (extra-large), fine stage Filter mat extra-large 50-0500198-01-xx Dust retaining box (cyclone principle) d=25 DRB 25 PVC 0.101166	Aspirating smoke detector SecuriRAS® ASD 535-2	ASD 535-2	5000623-0102
Smoke sensor SSD 535-1 SSD 535-1 5000613-0101 Smoke sensor SSD 535-1-CP SSD 535-1-CP 5000613-2201 Smoke sensor SSD 535-2 SSD 535-2 5000613-0102 Smoke sensor SSD 535-2-CP SSD 535-2-CP 5000613-2202 Smoke sensor SSD 535-3 SSD 535-3-CP 5000613-2203 Smoke sensor SSD 535-3-CP SSD 535-3-CP 5000613-2203 Aspirating smoke detector SecuriRAS ASD 532 ASD 532 11-2000003-01-xx Smoke sensor SSD 532-1 SSD 532-1 11-2000004-01-xx Smoke sensor SSD 532-2 SSD 532-2 11-2000004-02-xx Smoke sensor SSD 535-2 SSD 532-3 11-2000004-03-xx Automatic blow out device ADB 1000 ADB 1000 50-0500520-01-xx Automatic blow out device ADB 2000 ADB 2000 50-0500523-01-xx Filter box extra-large FBX 25 50-0500184-01-xx Spare filter mat block (extra-large), fine stage Filter mat extra-large 50-0500530-01-xx Dust retaining box (cyclone principle) d=25 DRB 25 PVC 0.101166 Dirt trap box DTB 25 PC 50-0500198-01-xx	Aspirating smoke detector SecuriRAS® ASD 535-3	ASD 535-3	5000623-0103
Smoke sensor SSD 535-1-CP SSD 535-1-CP 5000613-2201 Smoke sensor SSD 535-2 SSD 535-2 5000613-0102 Smoke sensor SSD 535-2-CP SSD 535-2-CP 5000613-2202 Smoke sensor SSD 535-3 SSD 535-3 5000613-0103 Smoke sensor SSD 535-3-CP SSD 535-3-CP 5000613-2203 Aspirating smoke detector SecuriRAS ASD 532 ASD 532 11-2000003-01-xx Smoke sensor SSD 532-1 SSD 532-1 11-2000004-01-xx Smoke sensor SSD 532-2 SSD 532-2 11-2000004-02-xx Smoke sensor SSD 535-2 SSD 532-3 11-2000004-03-xx Automatic blow out device ADB 1000 ADB 1000 50-0500520-01-xx Automatic blow out device ADB 2000 ADB 2000 50-0500523-01-xx Filter box extra-large FBX 25 50-0500184-01-xx Spare filter mat block (extra-large), fine stage Filter mat extra-large 50-0500530-01-xx Dust retaining box (cyclone principle) d=25 DRB 25 PVC 0.101166 Dirt trap box DTB 25 PC 50-0500198-01-xx	Aspirating smoke detector SecuriRAS® ASD 535-4	ASD 535-4	5000623-0104
Smoke sensor SSD 535-2 SSD 535-2 5000613-0102 Smoke sensor SSD 535-2-CP SSD 535-2-CP 5000613-2202 Smoke sensor SSD 535-3 SSD 535-3 5000613-2203 Smoke sensor SSD 535-3-CP SSD 535-3-CP 5000613-2203 Aspirating smoke detector SecuriRAS ASD 532 ASD 532 11-2000003-01-xx Smoke sensor SSD 532-1 SSD 532-1 11-2000004-01-xx Smoke sensor SSD 532-2 SSD 532-2 11-2000004-02-xx Smoke sensor SSD 535-2 SSD 532-3 11-2000004-03-xx Automatic blow out device ADB 1000 ADB 1000 50-0500520-01-xx Automatic blow out device ADB 2000 ADB 2000 50-0500523-01-xx Filter box extra-large FBX 25 50-0500184-01-xx Spare filter mat block (extra-large), fine stage Filter mat extra-large 50-0500530-01-xx Dust retaining box (cyclone principle) d=25 DRB 25 PVC 0.101166 Dirt trap box DTB 25 PC 50-0500198-01-xx	Smoke sensor SSD 535-1	SSD 535-1	5000613-0101
Smoke sensor SSD 535-2-CP SSD 535-2-CP 5000613-2202 Smoke sensor SSD 535-3 SSD 535-3 5000613-2003 Smoke sensor SSD 535-3-CP SSD 535-3-CP 5000613-2203 Aspirating smoke detector SecuriRAS ASD 532 ASD 532 11-2000003-01-xx Smoke sensor SSD 532-1 SSD 532-1 11-2000004-01-xx Smoke sensor SSD 532-2 SSD 532-2 11-2000004-02-xx Smoke sensor SSD 535-2 SSD 532-3 11-2000004-03-xx Automatic blow out device ADB 1000 ADB 1000 50-0500520-01-xx Automatic blow out device ADB 2000 ADB 2000 50-0500523-01-xx Filter box extra-large FBX 25 50-0500184-01-xx Spare filter mat block (extra-large), fine stage Filter mat extra-large 50-0500530-01-xx Dust retaining box (cyclone principle) d=25 DRB 25 PVC 0.101166 Dirt trap box DTB 25 PC 50-0500198-01-xx	Smoke sensor SSD 535-1-CP	SSD 535-1-CP	5000613-2201
Smoke sensor SSD 535-3 SSD 535-3 5000613-0103 Smoke sensor SSD 535-3-CP SSD 535-3-CP 5000613-2203 Aspirating smoke detector SecuriRAS ASD 532 ASD 532 11-2000003-01-xx Smoke sensor SSD 532-1 SSD 532-1 11-2000004-01-xx Smoke sensor SSD 532-2 SSD 532-2 11-2000004-02-xx Smoke sensor SSD 535-2 SSD 532-3 11-2000004-03-xx Automatic blow out device ADB 1000 ADB 1000 50-0500520-01-xx Automatic blow out device ADB 2000 ADB 2000 50-0500523-01-xx Filter box extra-large FBX 25 50-0500184-01-xx Spare filter mat block (extra-large), fine stage Filter mat extra-large 50-0500530-01-xx Dust retaining box (cyclone principle) d=25 DRB 25 PVC 0.101166 Dirt trap box DTB 25 PC 50-0500198-01-xx	Smoke sensor SSD 535-2	SSD 535-2	5000613-0102
Smoke sensor SSD 535-3-CP SSD 535-3-CP 5000613-2203 Aspirating smoke detector SecuriRAS ASD 532 ASD 532 11-2000003-01-xx Smoke sensor SSD 532-1 SSD 532-1 11-2000004-01-xx Smoke sensor SSD 532-2 SSD 532-2 11-2000004-02-xx Smoke sensor SSD 535-2 SSD 532-3 11-2000004-03-xx Automatic blow out device ADB 1000 ADB 1000 50-0500520-01-xx Automatic blow out device ADB 2000 ADB 2000 50-0500523-01-xx Filter box extra-large FBX 25 50-0500184-01-xx Spare filter mat block (extra-large), fine stage Filter mat extra-large 50-0500530-01-xx Dust retaining box (cyclone principle) d=25 DRB 25 PVC 0.101166 Dirt trap box DTB 25 PC 50-0500198-01-xx	Smoke sensor SSD 535-2-CP	SSD 535-2-CP	5000613-2202
Aspirating smoke detector SecuriRAS ASD 532 ASD 532 11-2000003-01-xx Smoke sensor SSD 532-1 SSD 532-1 11-2000004-01-xx Smoke sensor SSD 532-2 SSD 532-2 11-2000004-02-xx Smoke sensor SSD 535-2 SSD 532-3 11-2000004-03-xx Automatic blow out device ADB 1000 ADB 1000 50-0500520-01-xx Automatic blow out device ADB 2000 ADB 2000 50-0500523-01-xx Filter box extra-large FBX 25 50-0500184-01-xx Spare filter mat block (extra-large), fine stage Filter mat extra-large 50-0500530-01-xx Dust retaining box (cyclone principle) d=25 DRB 25 PVC 0.101166 Dirt trap box DTB 25 PC 50-0500198-01-xx	Smoke sensor SSD 535-3	SSD 535-3	5000613-0103
Smoke sensor SSD 532-1 SSD 532-1 11-2000004-01-xx Smoke sensor SSD 532-2 SSD 532-2 11-2000004-02-xx Smoke sensor SSD 535-2 SSD 532-3 11-2000004-03-xx Automatic blow out device ADB 1000 ADB 1000 50-0500520-01-xx Automatic blow out device ADB 2000 ADB 2000 50-0500523-01-xx Filter box extra-large FBX 25 50-0500184-01-xx Spare filter mat block (extra-large), fine stage Filter mat extra-large 50-0500530-01-xx Dust retaining box (cyclone principle) d=25 DRB 25 PVC 0.101166 Dirt trap box DTB 25 PC 50-0500198-01-xx	Smoke sensor SSD 535-3-CP	SSD 535-3-CP	5000613-2203
Smoke sensor SSD 532-2 SSD 532-2 11-2000004-02-xx Smoke sensor SSD 535-2 SSD 532-3 11-2000004-03-xx Automatic blow out device ADB 1000 ADB 1000 50-0500520-01-xx Automatic blow out device ADB 2000 ADB 2000 50-0500523-01-xx Filter box extra-large FBX 25 50-0500184-01-xx Spare filter mat block (extra-large), fine stage Filter mat extra-large 50-0500530-01-xx Dust retaining box (cyclone principle) d=25 DRB 25 PVC 0.101166 Dirt trap box DTB 25 PC 50-0500198-01-xx	Aspirating smoke detector SecuriRAS ASD 532	ASD 532	11-2000003-01-xx
Smoke sensor SSD 535-2 SSD 532-3 11-2000004-03-xx Automatic blow out device ADB 1000 ADB 1000 50-0500520-01-xx Automatic blow out device ADB 2000 ADB 2000 50-0500523-01-xx Filter box extra-large FBX 25 50-0500184-01-xx Spare filter mat block (extra-large), fine stage Filter mat extra-large 50-0500530-01-xx Dust retaining box (cyclone principle) d=25 DRB 25 PVC 0.101166 Dirt trap box DTB 25 PC 50-0500198-01-xx	Smoke sensor SSD 532-1	SSD 532-1	11-2000004-01-xx
Automatic blow out device ADB 1000 ADB 1000 50-0500520-01-xx Automatic blow out device ADB 2000 ADB 2000 50-0500523-01-xx Filter box extra-large FBX 25 50-0500184-01-xx Spare filter mat block (extra-large), fine stage Filter mat extra-large 50-0500530-01-xx Dust retaining box (cyclone principle) d=25 DRB 25 PVC 0.101166 Dirt trap box DTB 25 PC 50-0500198-01-xx	Smoke sensor SSD 532-2	SSD 532-2	11-2000004-02-xx
Automatic blow out device ADB 2000 50-0500523-01-xx Filter box extra-large FBX 25 50-0500184-01-xx Spare filter mat block (extra-large), fine stage Filter mat extra-large 50-0500530-01-xx Dust retaining box (cyclone principle) d=25 DRB 25 PVC 0.101166 Dirt trap box DTB 25 PC 50-0500198-01-xx	Smoke sensor SSD 535-2	SSD 532-3	11-2000004-03-xx
Filter box extra-large FBX 25 50-0500184-01-xx Spare filter mat block (extra-large), fine stage Filter mat extra-large 50-0500530-01-xx Dust retaining box (cyclone principle) d=25 DRB 25 PVC 0.101166 Dirt trap box DTB 25 PC 50-0500198-01-xx	Automatic blow out device ADB 1000	ADB 1000	50-0500520-01-xx
Spare filter mat block (extra-large), fine stageFilter mat extra-large50-0500530-01-xxDust retaining box (cyclone principle) d=25DRB 25 PVC0.101166Dirt trap boxDTB 25 PC50-0500198-01-xx	Automatic blow out device ADB 2000	ADB 2000	50-0500523-01-xx
Dust retaining box (cyclone principle) d=25 DRB 25 PVC 0.101166 Dirt trap box DTB 25 PC 50-0500198-01-xx	Filter box extra-large	FBX 25	50-0500184-01-xx
Dirt trap box DTB 25 PC 50-0500198-01-xx	Spare filter mat block (extra-large), fine stage	Filter mat extra-large	50-0500530-01-xx
	Dust retaining box (cyclone principle) d=25	DRB 25 PVC	0.101166
PVC 3-way ball valve, d=25 MV 25 PVC 50-0500175-01-xx	Dirt trap box	DTB 25 PC	50-0500198-01-xx
	PVC 3-way ball valve, d=25	MV 25 PVC	50-0500175-01-xx
PVC three-way ball valve with safety lever MV 25 PVC (SH) 50-0500175-02-xx	PVC three-way ball valve with safety lever	MV 25 PVC (SH)	50-0500175-02-xx
ABS 3-way ball valve, d=25 MV 25 ABS 50-0500174-01-xx	ABS 3-way ball valve, d=25	MV 25 ABS	50-0500174-01-xx
ABS three-way ball valve with safety lever MV 25 ABS (SH) 50-0500174-02-xx	ABS three-way ball valve with safety lever	MV 25 ABS (SH)	50-0500174-02-xx
Input/output module BX-OI3 (without housing) BX-OI3 20-2100001-01-xx	Input/output module BX-OI3 (without housing)	BX-OI3	20-2100001-01-xx



List of figures

15 List of figures

Fig. 1 Functional sequence ADB 1000	. 14
Fig. 2 Mainboard BMB 1000	
Fig. 3 Drilling plan ADB 1000	
Fig. 4 Drilling plan ADB 1000	
Fig. 5 Standard installation with dust retaining box (cyclone principle) and extra large filter box	
Fig. 6 Coupling socket NG 8 (for 7-8 mm pipe)	
Fig. 7 Coupling plug NG 8 (G 1/4)	

